



Features

- Super Low VF Schottky barrier diodes
- Very low profile typical height of 1.0 mm
- Low forward voltage drop
- Low leakage current
- Moisture sensitivity: level 1, per J-STD-020
- AEC-Q101 qualified
- High temperature soldering guaranteed: 260 ℃/10 seconds
- Halogen-free according to IEC 61249-2-21 definition





eSGA (SOD-123FL)

Typical Applications

For use of fast swiching in RF module, lighting, cellular phone, portable device, power supplies and other consumer applications.

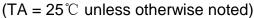
Maximum Ratings (TA = 25 °C unless otherwise noted)					
Parameter	Symbol	FS26	Unit		
Maximum repetitive peak reverse voltage	VRRM	60	V		
Maximum RMS voltage	VRMS	42	V		
Maximum DC blocking voltage	VDC	60	V		
Maximum average forward rectified current	IF(AV)	2.0	Α		
Peak forward surge current 8.3 ms single half sine- wave superimposed on rated load	IFSM	50	Α		
Operating junction temperature range	T_J	- 55 to + 150	°C		
Storage temperature range	T _{STG}	- 55 to + 150	°C		

Electrical Characteristics (TA = 25 °C unless otherwise noted)					
Parameter	Test Conditions	Symbol	FS26	Unit	
Maximum instantaneous forward voltage	IF=2A,TA=25℃	V _F	0.70	Volts	
Maximum DC reverse current at rated DC blocking voltage	TA=25°C	. I _R	200	uA	
	TA=125°C		30	mA	
Typical junction capacitance	4.0 V, 1 MHz	CJ	645	pF	
Typical thermal resistance ¹⁾	juntion to ambient	$R_{\theta JA}$	95		
	juntion to case	$R_{\theta JC}$	60	°C/W	
	juntion to mount	$R_{\theta JM}$	35		

Note:1), The thermal resistance from junction to ambient, case or mount, mounted on P.C.B with 5x5mm copper pads, 2 OZ, FR4 PCB



Ratings and Characteristics Curves



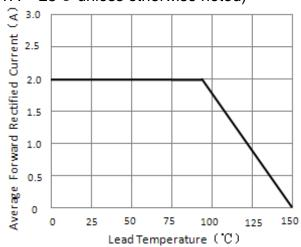


Figure 1. Forward Current Derating Curve

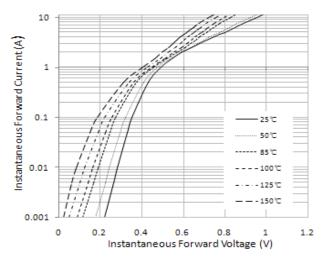


Figure 3. Typical Instantaneous Forward Characteristics

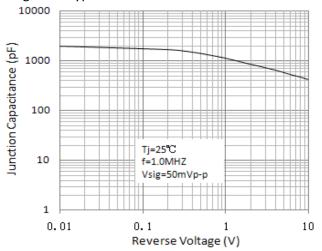


Figure 5. Typical Junction Capacitance

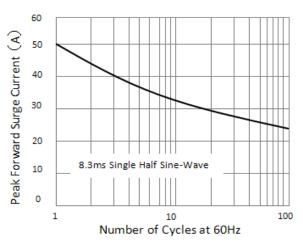


Figure 2.Maximum Non-Repetitive Peak Forward Surge Current

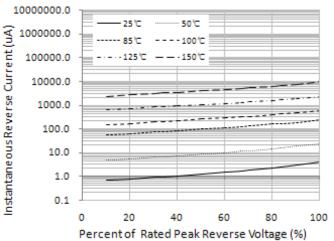
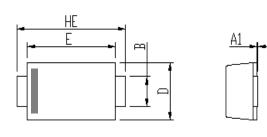
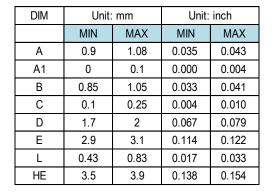


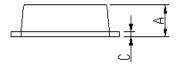
Figure 4. Typical Reverse Characteristics

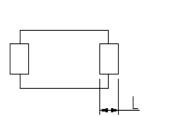


Package Outline Dimensions

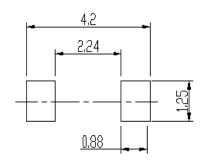








Soldering footprint

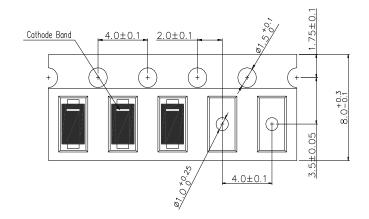


Packing Information

Packing quantities:

3000 pcs/Reel, 40 Reels/Box; 8mm Tape, 7" Reel

Tape & Reel Specification





Reverse Voltage 60V Forward Current 2A

Disclaimers

These materials are intended as a reference to assist our customers in the selection of the Suzhou Good-Ark product best suited to the customer's application; they do not convey any license under any intellectual property rights, or any other rights, belonging to Suzhou Good-Ark Electronics Co., Ltd.or a third party.

Suzhou Good-Ark Electronics Co., Ltd. assumes no responsibility for any damage, or infringement of any third-party's rights, originating in the use of any product data, diagrams, charts, programs, algorithms, or circuit application examples contained in these materials.

All information contained in these materials, including product data, diagrams, charts, programs and algorithms represents information on products at the time of publication of these materials, and are subject to change by Suzhou Good-Ark Electronics Co., Ltd. without notice due to product improvements or other reasons. It is therefore recommended that customers contact Suzhou Good-Ark Electronics Co., Ltd. or an authorized Suzhou Good-Ark Electronics Co., Ltd. for the latest product information before purchasing a product listed herein. The information described here may contain technical inaccuracies or typographical errors. Suzhou Good-Ark Electronics Co., Ltd. assumes no responsibility for any damage, liability, or other loss rising from these inaccuracies or errors. Please also pay attention to information published by Suzhou Good-Ark Electronics Co., Ltd. by various means, including our website home page. (http://www.goodark.com)

When using any or all of the information contained in these materials, including product data, diagrams, charts, programs, and algorithms, Please be sure to evaluate all information as a total system before making a final decision on the applicability of the information and products. Suzhou Good-Ark Electronics Co., Ltd. assumes no responsibility for any damage, liability or other loss resulting from the information contained herein.

The prior written approval of Suzhou Good-Ark Electronics Co., Ltd. is necessary to reprint or reproduce in whole or in part these materials.

Please contact Suzhou Good-Ark Electronics Co., Ltd. or an authorized distributor for further details on these materials or the products contained herein.